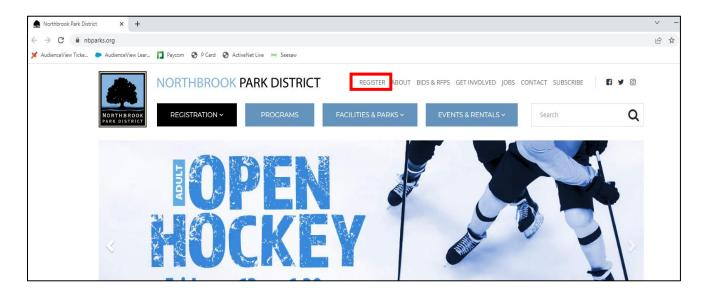
ONLINE FREESTYLE REGISTRATION INSTRUCTIONS PART 2 — ENROLLMENT

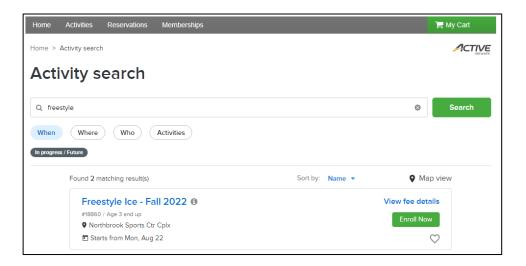
The purpose of this document is to provide step-by-step directions for participants interested in reserving freestyle ice. Instructions include how to enroll in freestyle ice with an existing account.

ENROLLMENT

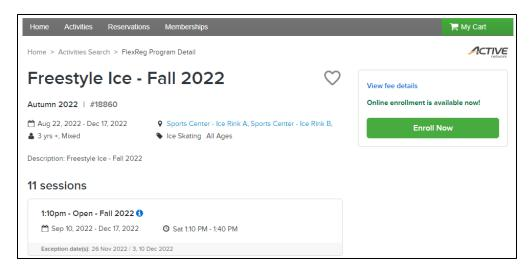
- 1. Visit nbparks.org
- 2. Click "Register"



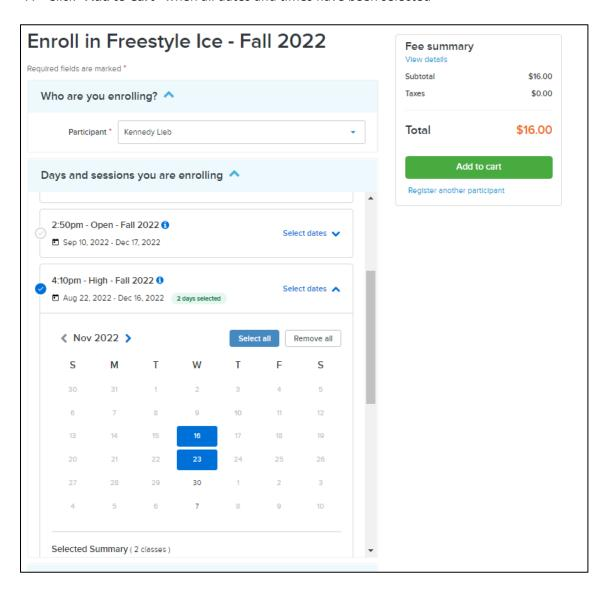
3. Search "Freestyle" under Activities and click "Enroll Now"



4. Click "Enroll Now"



- 5. Using the drop-down menu, select the participant
 - a. If participant is not listed, click Add New Family Member
- 6. Go to desired time(s) and then select date(s) from drop down. All available dates will be viewable
- 7. Click "Add to Cart" when all dates and times have been selected



8. Click "I have read and agreed to Ice Skating Waiver" and click "Check Out" to complete payment

